
Friday's Phonics - 22nd Jan 2021


What to put on ClassDojo from today's lesson: see p.13.

**photo of your child writing the sentences





<u>Handwriting practice</u> - One letter at a time! - Children to sky write while the teacher/parent is writing on board/paper. Say number formation rhymes. (see last slide). Chn to write on paper/		
whiteboard/in sand/flour.	Link to rhymes	
c, o, a, g, d, b,p,		

Read and copy tricky words	she



- 1) Say the word: boss, fuss, zap 2) Segment it using robot talk. Do jolly phonics actions if you can.
- 3) Children to circle the letters on their sound mat. $\,$ 4) Children to write the word independently.





- 1) Parent to say the word: 'buzz, fuzz, hiss'
- 2) Segment it using robot talk. Do jolly phonics actions if you can.
- 3) Children to circle the letters on their sound mat.
- 4) Children to write the word independently.

1. Say the sentence: He has a jazz band. 2. Count the words. 3. Write one word at a time after robot talking it. Check on sound mat if needed. 4. Keep repeating the sentence to hear what comes next. 5. Re-read the whole sentence at the end.



1. Say the sentence: He is the big boss. 2. Count the words. 3. Write one word at a time after robot talking it. Check on sound mat if needed. 4. Keep repeating the sentence to hear what comes next. 5. Re-read the whole sentence at the end.



What you need to send us on Dojo:	ClassDojo
What you need to send us on Dojo:	ClassDojo

**photo of your child writing the sentences

Videos to watch the correct letter formation:

Youtube: 'Letter Formation (Read, Write, Inc.)'

www.youtube.com/watch?v=ijd45Qddxfo

>> note in the UK we say 'zed' for Z not 'zee'

Youtube: 'Learning to Write with Correct Letter Formation full Alphabet' from Epic Phonics

www.youtube.com/watch?v=TYYSBProJH4

